



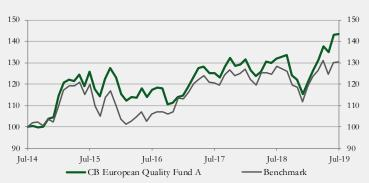
# CB EUROPEAN QUALITY FUND

## 31 July 2019

### Strategy

CB European Quality Fund (EQF) is a long-only equity fund with a focus on European quality long-term growth companies. The fund aims to achieve long-term capital growth mainly through investment in equities within countries represented in the MSCI Europe Net Index. The fund is actively managed with a concentrated portfolio and investments are done on a long-term basis. The fund management is subject to an ethical framework and the UN Principles for Responsible Investments, UN PRI.

## Historical Performance (5 yrs, EUR)



\*Monthly data, \*\*Daily data, \*\*\*Swedish Fund Industry Carbon Intensity (tonne CO2e/MSEK),

#### Overview

Strategy/Fund Inception	1995/2000
Fund Size (m€)	73
Number of Holdings	35
Benchmark	MSCI Europe Net
Portfolio Managers	Carl Bernadotte
	Marcus Grimfors
	Alexander Jansson

### Risk and Key Ratios (5 yrs) \*

	EQF A	Benchmark
Standard Deviation (%)	13.53	15.26
Sharpe (0%)	0.50	0.33
Max Drawdown (%)	-18.63	-25.92
Beta	0.81	
Alpha, % p.a.	2.61	
Consistency (%)	51.68	
Tracking Error (%)	6.30	
Information Ratio	0.26	
Active Share (%)	80.99	
Carbon Intensity***	7.9	28.5

## NAV and Performance (%, EUR)

NAV per unit (EUR):	А: 119.98		D: <b>88.72</b>	88.72 I: 162.66 Annualised					
Share class/index	YTD	1 mth	1 yr	3 yrs	5 yrs	10 yrs	2016	2017	2018
EQF A	24.28	0.31	8.64	6.88	7.48	8.41	-7.39	13.17	-10.67
EQF I	25.03	0.40	9.78	8.07	8.72	-	-6.29	14.42	-9.65
Benchmark	16.59	0.30	1.61	7.09	5.46	8.30	2.58	10.24	-10.57

Inception date: 2 June 2000 (A); 27 April 2015 (D); 27 September 2012 (I)

#### Top 10 Holdings

Company	Sector	% of AUM
London Stock Ex	Financials	4.4
Prudential	Financials	4.2
SAP	Information Technology	4.2
Adidas	Consumer Discretionary	4.1
Spirax Sarco	Industrials	4.0
Allianz	Financials	3.8
DSV	Industrials	3.6
Vinci	Industrials	3.6
Sika	Materials	3.6
Wolters Kluwer	Industrials	3.5
Total		38.9

#### **Fund Information**

Investment manager		CB Asset Management AB
Domicile		Luxembourg
Mgmt company/Custodian		Luxcellence/CACEIS
Auditor		PricewaterhouseCoopers S.ár.l
UCITS		Yes
Liquidity/NAV/Currency		Daily/Daily/EUR
ISIN/Bloomberg	A:	LU0112589485 / EUREUEA LX
	D:	LU1179404386 / CEQEEFD LX
	I:	LU0806934948 / EUREQIC LX
Swedish Pensions Agency	A:	Fund nr 309492

CB Asset Management AB Strandvägen 5B SE-114 51 Stockholm

For more information:

**Telephone** +46 (0)8 566 133 10

info@cbfonder.se

E-mail

www.cbfonder.se www.saveearthfund.se

Website



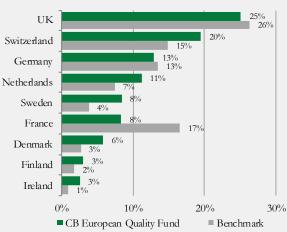


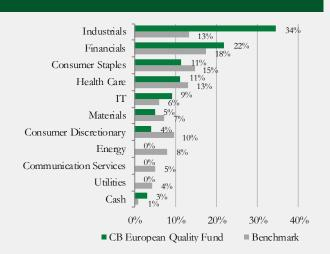
FOR FUND DISTRIBUTORS AND PROFESSIONAL INVESTORS ONLY

# CB European Quality Fund

31 July 2019







#### Distribution

The fund has two accumulating share classes (A and I) and one distributing share class (D). In November each year share class D (LU1179404386) pays a dividend to its shareholders amounting to 6% of the NAV of that share class as of 31 October. In November 2018 share class D paid a dividend of 4.90 EUR per share.

#### **Investment and Fees**

Share Class:	A & D	I		
Management Fee:	1.5%	0.5%		
Performance Fee:	No	20% on return		
Performance Fee:	NO	> MSCI Europe Net		
High-Water Mark:	N/A	Yes, eternal and collective		
riigii-water mark.	IN/A	from share class inception		
Subsript./Redempt. Fee:	0%/1%	0%/0%		
Minimum Investment:	No	Depend, on client relationshir		

#### Risk and reward profile

Lower risk				Higher risk			
Potentially lower rewards				Potentially higher rewards			
1	2	3	4	5	6	7	

The units of EQF are classified in category 5 because the value of the unit may be subject to high variations and consequently the risk of loss and the opportunity of gain may be high. The risk category for this unit class was calculated using historical data. The risk category may not be a reliable indicator of the unit class's future risk profile. The risk category shown is not guaranteed and may change over time. The seven-category scale is complex, for example 2 is not twice as risky as 1. The gap between 1 and 2 might not be the same as the gap between 5 and 6. A category 1 sub-fund is not a risk-free investment - the risk of losing your money is small, but the chance of making gains is also limited.

#### Disclaimer

Issued by CB Asset Management AB. It is intended solely to provide certain information (the "Information") about CB European Quality Fund (the "Fund"). CB Asset Management AB has taken all reasonable care to ensure correctness and accuracy of the Information published in that Article, at the time of its publication.

Share prices and values may increase or decrease and investments are always associated with a risk of loss. Past performance is never a guarantee for future performance. The information provided in this report is what we to our knowledge believe are correct based on the information made available to us for the purpose of this document. No representation or warranty of any nature, express or implied, is made about its completeness, accuracy, reliability or suitability. Nothing contained in this document shall be deemed to constitute a financial legal, tax or other advice of any kind and no information in this document shall constitute or deem to constitute a solicitation or an offer to purchase, or invest in, any financial products which are referred to on it.

The offering of the shares of the Fund is restricted in many jurisdictions and must not be marketed or offered in or to residents of any such jurisdictions unless such marketing or offering is made in compliance with applicable exemptions for the private placement of collective investment schemes and other applicable jurisdictional rules and regulations. It is the responsibility of every recipient to inform themselves and observe applicable regulations and restrictions in their jurisdiction.

Potential investors in the Fund should inform themselves of the applicable laws and regulations of the countries of their citizenship, residence or domicile and which might be relevant to the subscription, purchase, holding, conversion and redemption of shares in the Fund.

Should you wish to obtain further information on the Fund, please see <a href="https://www.luxcellence.com/funds.php">https://www.luxcellence.com/funds.php</a>, where the Prospectus, the latest available annual and semi-annual reports, and the Key Investor Information Document (KIID) of the Fund are provided.